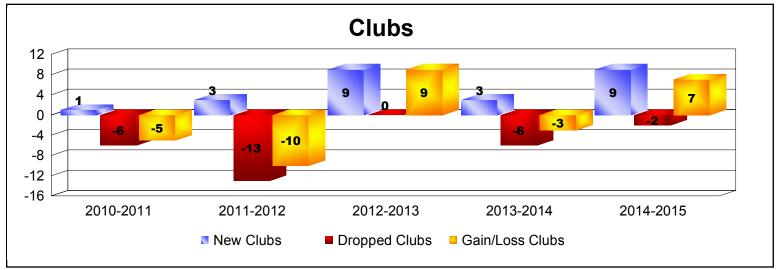
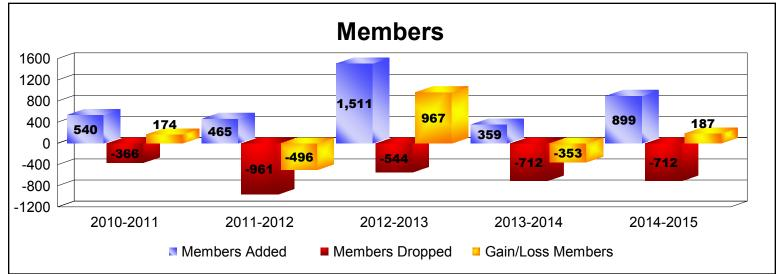
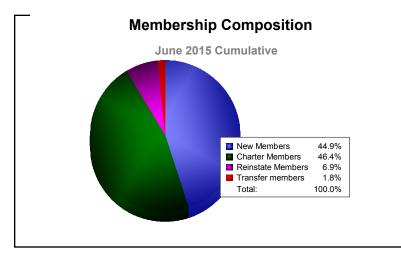
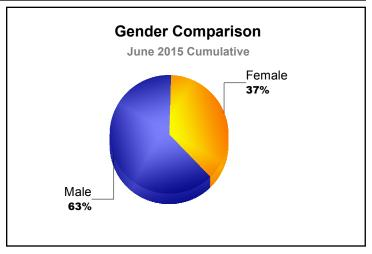
District 321C2 As of June 2015 Cumulative

Year	New Clubs	Dropped Clubs	Gain/ Loss Clubs	New Members	Charter Members	Reinstate Members	Transfer Members	Total Member Added	Total Members Dropped	Gain/ Loss Members
2010-2011	1	-6	-5	488	22	21	9	540	-366	174
2011-2012	3	-13	-10	353	92	13	7	465	-961	-496
2012-2013	9	0	9	879	262	363	7	1511	-544	967
2013-2014	3	-6	-3	205	84	50	20	359	-712	-353
2014-2015	9	-2	7	404	417	62	16	899	-712	187
Average	5	-5	0	466	175	102	12	755	-659	96









MBR0065 Page 1 of 1 7/23/2015 9:09:40AM